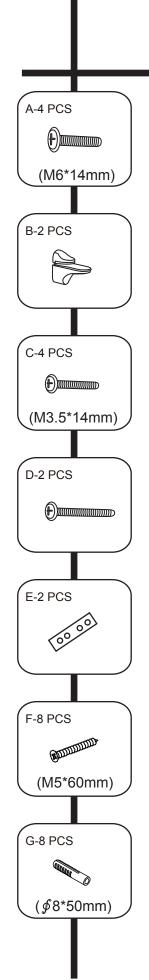
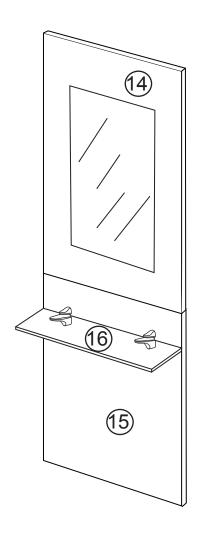
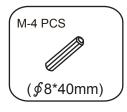
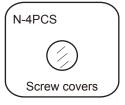
ASSEMBLY INSTRUCTIONS









6154-3016

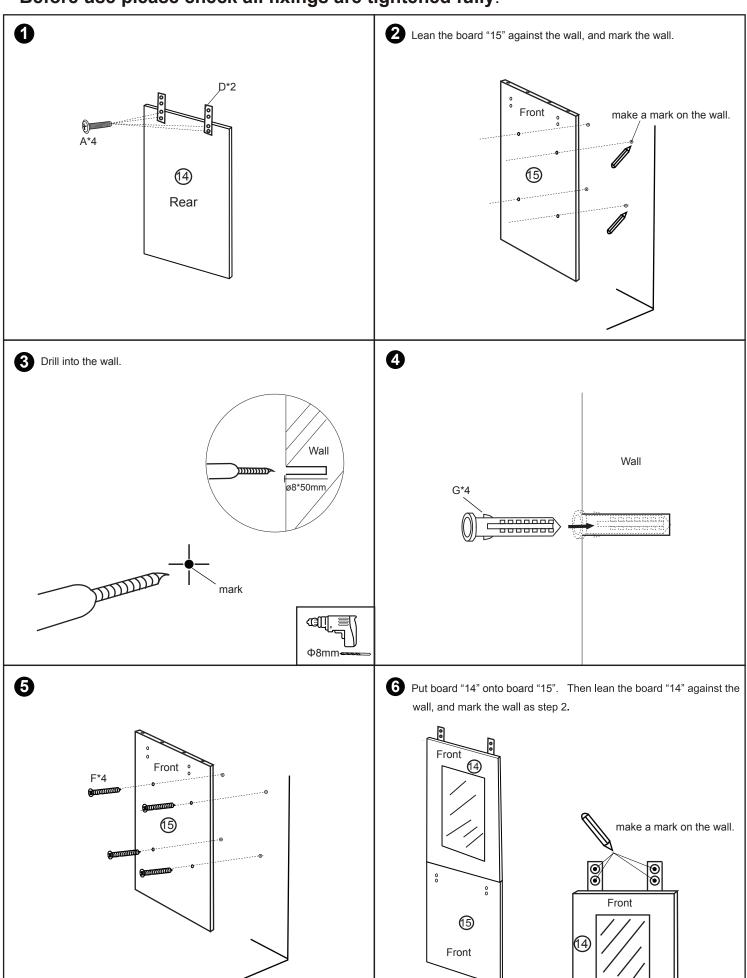
Additional tools required:
1 x Philips cross-head screwdriver.



1x Drill &1×8mm wood drill bit.

DO NOT USE A POWER DRILL TO TIGHTEN THE SCREWS -TIGHTEN BY HAND WITH THE ALLEN KEY PROVIDED.

Before use please check all fixings are tightened fully.



DO NOT USE A POWER DRILL TO TIGHTEN THE SCREWS -TIGHTEN BY HAND WITH THE ALLEN KEY PROVIDED. Before use please check all fixings are tightened fully.

